

Lodge information sheet EVERYTHING YOU NEED TO KNOW

WWW.RHINORIDGE.CO.ZA

FACT SHEET

NUMBER OF ROOMS	18 - In order to maximise the view & ensure guest privacy some rooms are as far as 200 metres away from the main lodge facility	
CONFIGURATION	8 Luxury Bush Villas 2 Honeymoon Villas 4 Safari Rooms 2 Safari Family Rooms	
MAXIMUM GUESTS	36	
MINIMUM STAY	2 nights	
CHILDREN	Yes (Children served dinner before adults)	
CHILDMINDING	Available by pre-arrangement	
TRIPLES	1 child under 18 years may share with 2 adults	
SPA	Yes	
FUNCTION FACILITIES	Yes	
WIFI	Yes - In main lodge only. WiFl can be slow & intermittent due to satellite connection. 250MB free per day issued at start of stay. Additional data may be purchased	
CELL PHONE COVERAGE	Yes	
AIR CONDITIONING	Yes	
FANS	Yes - Overhead	
SWIMMING POOL	Yes	
ELECTRICITY	Yes - Grid & solar, backed by generator	
BATH	Bush Villas & Honeymoon Villas only	
SHOWER	Yes	
MOSQUITO NETS	Bush Villas & Honeymoon Villas only	
SAFE & HAIR DRYER	Yes	
TELEPHONES	Intercom only	
LAUNDRY SERVICE	Yes - at additional charge	
NO SMOKING POLICY	No smoking permitted indoors	
WHEELCHAIR ACCESS	Limited	
DISTANCE BETWEEN ROOMS	Up to 20 metres	
MALARIA	Low risk	
CHECK IN / CHECK OUT	13h00 / 11h00	
CREDIT CARDS	Mastercard, Visa, Amex and Debit cards	
BIG 5	Yes	

WEATHER

MAY - SEPTEMBER: Temperature ranges from 11°c - 24°c | Sunny days with cool mornings and evenings

OCTOBER - APRIL: Temperature ranges from 15° c - 35° c. | Days are hot & humid with occasional afternoon & evening thunderstorms

CLOTHING

Comfortable, casual, cool, cotton bushwear of preferably neutral colours/bush tones. Hats, scarves, warm jacket/windbreaker year round. Swimwear & sandals, comfortable sturdy walking shoes. Smart casual wear for dinner. Sunscreen, binoculars, cameras, spare batteries, lip cream, contact lens solution, spare glasses, reference books.

HEALTH & SAFETY

Visit our website www.rhinoridge.co.za for more information.

ACTIVITIES





Guided Game Walks

(additional charge)

Daily Game Drives * SUMMER: 06h00 & 16h00 WINTER: 06h30 & 15h30



Spa (additional charge)



Bird Watching





Swimming Pool

Community Tours

* No Children under 6 years. Childrens morning drive can be arranged for 3-6 year olds from 10h00 - 12h00 at no additional charge

MEAL TIMES

BREAKFAST:	07h30 - 10h00
HIGH TEA:	14h30 (Winter)
	15h00 (Summer)
DINNER:	19h30 - 21h30
LIGHT LUNCH:	Available on request (additional charge)

IALAAL MEALS: Available on request (to be booked in advance)

SEASON HIGHLIGHTS

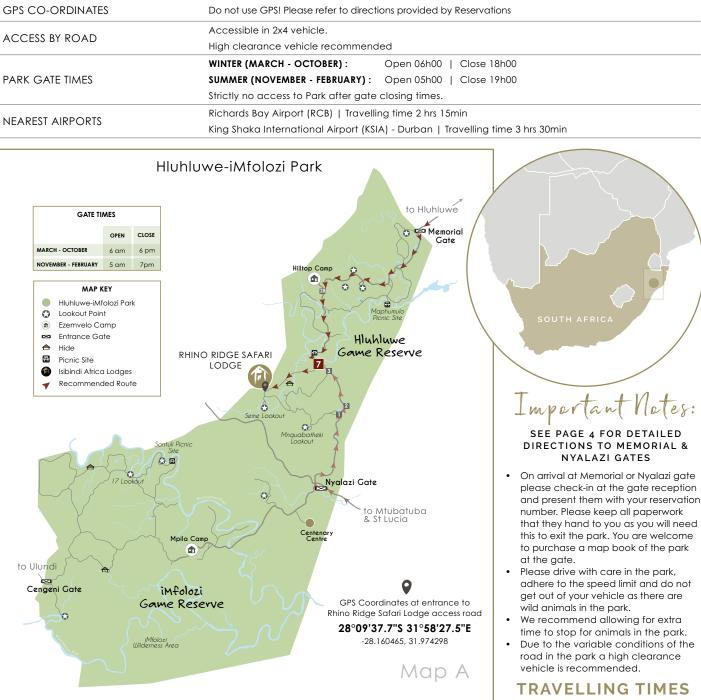
MAY - SEPTEMBER: Excellent game viewing and not as hot and humid as the summer. Less chance of rain.

NOVEMBER - FEBRUARY: Best months to see baby wild animals and for bird watching. Migratory birds start arriving October -November.



2) RHINO RIDGE SAFARI LODGE - Information sheet

MAPS & DIRECTIONS



FROM MEMORIAL GATE TO RHINO RIDGE SAFARI LODGE | Estimated travel time (1 hr)

• It is 28.6 kms from Memorial Gate to Rhino Ridge Safari Lodge. • Follow the signs to Hilltop Camp (12.2 kms). • Pass route markers 17, 19 and 18. • At route marker 28 keep left and DO NOT take the road up to Hilltop Camp. • At route marker 12 keep left. • At route marker 7 turn right onto a gravel road. • The total distance on the gravel road from route marker 7 to the lodge is 10 kms. • Along the way you will pass route marker 6 at 4.4 kms and shortly afterwards at 5.7 kms you will see a sign on the right saying RHINO RIDGE. • Turn right and follow the RHINO RIDGE signs up to the lodge please drive down the cobbled driveway and park at the lodge entrance.

FROM NYALAZI GATE TO RHINO RIDGE SAFARI LODGE | Estimated travel time (1 hr)

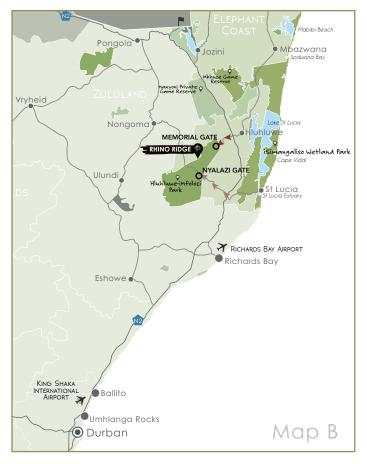
Nyalazi Gate to Rhino Ridge Safari Lodge is approximately 31 kms.
After entering the park at Nyalazi gate you will come to a T-junction.
Turn right at the T-junction and continue straight for approximately 20.8 kms.
Pass route markers 1,2 and 3 and continue to marker 7 (20.8 kms).
At route marker 7 turn left onto a gravel road.
The total distance on the gravel road from route marker 7 to the lodge is 10 kms.
Along the way you will pass route marker 6 at 4.4 kms and shortly afterwards at 5.7 kms you will see a sign on the right saying RHINO RIDGE.
Turn right and follow the RHINO RIDGE signs up to the lodge.
On arrival at the lodge please drive down the cobbled driveway and park at the lodge entrance.

via Air Thonga Beach 3 hrs 30 min Lodge 2 hrs Richards Bay _ 1.5 min 4 hrs Kosi Forest Lodae 3 hrs Durban (KSIA) 30 min 4 hrs 8 hrs Johannesburg 30 min Kruger National 9 hrs Park 5 hrs Cape Town 30 min



3 RHINO RIDGE SAFARI LODGE - Information sheet

MAPS & DIRECTIONS



RICHARDS BAY

to Memorial Gate - estimated travel time (1hr 30min)

- Get onto the N2 North from the R619 and follow the N2 to the Hluhluwe/Sodwana Bay off ramp (84 kms). Exit from the N2 and at the stop street turn left onto P453/R22 towards Hluhluwe-
- iMfolozi Park Continue to follow the P453 for 12.9 kms to Memorial Gate.
- See Page 3 and Map A for directions from Memorial Gate.

ST. LUCIA to Memorial Gate - estimated travel time (1hr 15min)

- Exit St Lucia driving on the R618 toward Mtubatuba town for 25 kms. At the T-junction turn right to stay on the R618.
- Continue with the R618 until the bridge crossing over the N2.
- Cross over the N2 and keep left to take the circular onramp onto the N2 heading north towards Pongola.
- Follow the N2 for 45 kms to the Hluhluwe/Sodwana Bay offramp Exit from the N2 and at the stop street turn left onto P453/R22 towards Hluhluwe-iMfolozi Park. Continue to follow the P453 for 12.9kms to Memorial Gate.
- See Page 3 and Map A for directions from Memorial Gate.

ESWATINI (SWAZILAND)

to Memorial Gate - estimated travel time (3-4 hrs)

- Follow the MR8 to the Lavumisa/Golela Border Post in the South Eastern corner of eSwatini
- Exit eSwatini at Luvumisa/Golela and continue 10 kms to the N2. Turn left on the N2 towards Empangeni and Stay on the N2 to the P453/R22 (Hluhluwe/Sodwana Bay) offramp in KwaZulu Natal (84.6 kms).
- Exit from the N2 and at the stop street turn right onto P453/R22 towards HluhluweiMfolozi Park and follow the P453 for 12.9kms to Memorial Gate.
- See Page 3 and Map A for directions from Memorial Gate.

HLUHLUWE

to Memorial Gate - estimated travel time (30 minutes)

- Head west out of Hluhluwe town on the R22 At the last roundabout take the second exit, continuing on the R22 for another 2.9 kms to the bridge crossing over the N2.
- Do not take any turn offs. Continue straight over the bridge and onto the P453 for
- 12.9 kms to Memorial Gate. See Page 3 and Map A for directions from Memorial Gate.

DURBAN - KING SHAKA INT. AIRPORT

to Memorial Gate - Estimated travel time (2hrs 45min)

- Follow the exit signs out of the airport and head north on the N2 toll road in the direction of eMhloti/KwaDukuza/Richards Bay.
- Please ensure you have at least R200 in cash or a credit card for toll fees. (no Diners/Amex)
- Follow the N2 for 229 kms to the Hluhluwe/Sodwana Bay offramp.
- Take the Hluhluwe/Sodwana Bay offramp to your left.
- At the stop street turn left on the P453 towards Hluhluwe-iMfolozi Park.
- Proceed for 12.9 kms until you reach Memorial Gate. See Page 3 and Map A for directions from Memorial Gate.

DURBAN - KING SHAKA INT. AIRPORT

to Nyalazi Gate - Estimated travel time (2hrs 30min)

- Follow the exit signs out of the airport and head north on the N2 toll road in the direction of eMhloti/KwaDukuza/Richards Bay.
- Please ensure you have at least R200 in cash or a credit card for toll fees. (no Diners/Amex)
- Follow the N2 for approximately 183 kms to Exit 375, R618.
- You will see a brown sign saying Hluhluwe-iMfolozi Park at the fly off.
- Take exit 375 (R618) from the N2.
- At the top of the off ramp, Turn left onto R618 and travel for 24 kms. You will drive over a cattle grid entering the greater park area.
- After about 2.5 kms you will turn left to the Hluhluwe-Imfolozi Nyalazi Gate.
- See Page 3 and Map A for directions from Nyalazi Gate.

JOHANNESBURG - O.R.TAMBO INT. AIRPORT

to Memorial Gate - estimated travel time (7 hrs)

- Get onto the R21 (2 kms)
- Follow the N12 to eMalahleni.
- Take exit 539 from the N12 (114 kms). Follow the R544 and R542 to the N11 in Hendrina (66 kms).
- Stay on the N2 to the P453/R22 (Hluhluwe/Sodwana Bay) offramp in KwaZulu Natal (368 kms).
- Exit from the N2 and at the stop street turn right onto P453/R22 towards Hluhluwe-iMfolozi Park.
- Continue to follow P453 for 12.9 kms to Memorial Gate See Page 3 and Map A for directions from Memorial Gate.

RICHARDS BAY

to Nyalazi Gate - estimated travel time (1hr 15min)

- Get onto the N2 North from the R619.
- Follow the N2 for 38 kms to Exit 375, R618. You will see a brown sign saying Hluhluwe-iMfolozi Park at the fly off.
- Take exit 375 (R618) from the N2.
- At the top of the off ramp, Turn left onto R618 and travel for 24 kms.
- You will drive over a cattle grid entering the greater park area.
- After about 2.5 kms you will turn left to the Hluhluwe-Imfolozi Nyalazi Gate.
- See Page 3 and Map A for directions from Nyalazi Gate.

ST. LUCIA

to Nyalazi Gate - estimated travel time (1hr)

- Exit St Lucia driving on the R618 toward Mtubatuba town for 25 kms.
- At the T junction turn right to stay on the R618. Continue with the R618 over the bridge driving over the N2. Do not take any turn offs.
- This road heads towards the Hluhluwe-iMfolozi Park and Nongoma town. Continue on the R618 for 24 kms.
- You will drive over a cattle grid entering the greater park area.
- After about 2.5 kms you will turn left to the Hluhluwe-Imfolozi Nyalazi Gate. See Page 3 and Map A for directions from Nyalazi Gate.

THONGA BEACH LODGE & KOSI FOREST LODGE

to Memorial Gate - estimated travel time (3hrs)

- Head south on the R22 in the direction of Hluhluwe town.
- Stay on the R22 as you drive right through Hluhluwe town and at the last roundabout take the second exit, continuing on the R22 for another 2.9 kms to the bridge crossing over the N2.
- Do not take any turn-offs. Continue straight over the bridge and onto the P453 for 12.9 kms to Memorial Gate.
- See Page 3 and Map A for directions from Memorial Gate.

FROM HILLTOP CAMP

estimated travel time (30 minutes)

See Page 3 and Map A and follow directions from Hilltop camp



RHINO RIDGE SAFARI LODGE - Information sheet (4)

BOOKING TERMS & CONDITIONS

Minimum Stay Policy

- 2 night minimum stay year round at Rhino Ridge Safari Lodge, Thonga Beach Lodge, Kosi Forest Lodge and Tsowa Safari Island.
- 3 night minimum stay from 15 December to 15 January at Thonga Beach Lodge.

Booking & Payment Terms

- In order to confirm your booking, a 50% deposit must be paid within 2 working days of making the booking.
- By confirming your booking and paying the deposit you also agree to our terms and conditions which then becomes binding.
- We reserve the right to cancel and release a booking if the 50% deposit is not paid within 2 working days.
- The balance of the booking is payable no later than 7 days prior to arrival at the lodge with all sundry and incidental charges incurred to be paid on departure.
- We adhere strictly to the cancellation policy as stipulated below due to the fact that we run small lodges in remote locations and cancellations, even of just two people, can have a significant effect on the operations of the lodges.
- Please note all family rooms carry a minimum charge of 2 adults and 1 child age 12.

Cancellation Policy

Applicable to all confirmed reservations, except groups

Cancellations must be received in writing via email to res@isibindi.co.za. Such written cancellation received:

- More than 60 days prior to the due date of arrival will attract a 10% cancellation fee of the full accommodation charge.
- 30 59 days prior to the due date of arrival will attract a 25% cancellation fee of the full accommodation charge.
- 7 29 days prior to the due date of arrival will attract a 50% cancellation fee of the full accommodation charge.
- Less than 7 days prior to the due date of arrival will attract a 90% cancellation fee of the full accommodation charge.

Bank Charges

- All bank deposits are to be received free of any bank charges or commissions.
- All credit card payments by agents for accommodation will have a 3% surcharge, except AMEX & DINERS which have a 5% surcharge.

Travel Insurance

It is the guest's responsibility to ensure that they have full comprehensive travel, medical and vehicle insurance. It is the guest's responsibility to ensure that their insurance covers any cancellation fees that may arise. Isibindi Africa Lodges will not accept responsibility for any losses incurred.

VAT & Levies

Rates include VAT. Rates exclude the Isibindi Foundation levy and park fees.

Specials & Discounts

No specials or discounts can be combined.

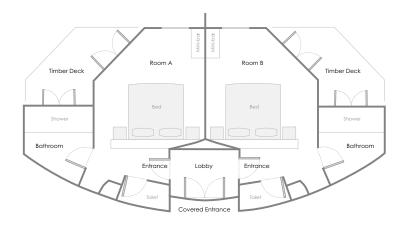


5 RHINO RIDGE SAFARI LODGE - Information sheet

ROOM TYPES

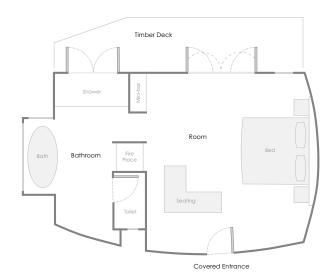
Safari Room + Safari Family Room _





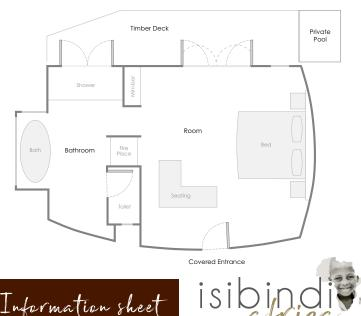






Honeymoon Villa





LODGE

6 RHINO RIDGE SAFARI LODGE - Information sheet

We look forward to welcoming you to Rhino Ridge Safari Lodge



OUR PORTFOLIO

explore even more... by visiting one of our other hidden gems

THONGA BEACH LODGE www.thongabeachlodge.co.za

South Africa's most pristine wilderness beach lodge awaits you on the azure shores of the iSimangaliso Wetland Park (a UNESCO World Heritage Site). Situated deep in this wilderness of white beaches, blazing corals and freshwater lakes lies

South Africa's premier beach destination.

KOSI FOREST LODGE www.kosiforestlodge.co.za

Kosi Forest Lodge is situated within iSimangaliso Wetland Park, South Africa's first World Heritage Site, giving you the opportunity to experience exclusive, close encounters with the untouched African wilderness. The lodge is surrounded by untold biodiversity and beauty that you simply have to see for yourself.



TSOWA SAFARI ISLAND





world. The island is fringed by a beautiful forest, while a soft sand path leads inward to a cluster of century old baobabs. This is our safari island Tsowa, sensitively situated within the Zambezi National Park. A pioneer inspired camp placed on the river, seeped in luxury and considered space.



email: res@isibindi.co.za tel: +27 (0)35 474 1473 www.rhinoridge.co.za

Important Contact Numbers:

Reservations: +27 (0)35 474 1473 Emergency/after-hours: +27 (0)60 972 4810 Rhino Ridge Safari Lodge: +27 (0)71 331 8656



RHINO RIDGE SAFARI LODGE - Information sheet (7)